

The electric HUSKY eMOTION is a zero emission snow groomer that can help meet these goals. Make a difference, make it a HUSKY eMOTION.

POWER THROUGH AND THROUGH

The electric motor delivers 245 hp with 1,000 Nm of torque from the very start. This means performance from the second the vehicle is put into drive. Only an electric snow groomer can offer this amount of torque from the get go. With a maximum running time of 3 hours, most cross-country tracks and small slopes can be prepared before recharging.

CABIN COMFORT

Operation has never been as easy. PRINOTH's acclaimed operator concept with its 12" touch-screen display, ergonomic operating positions, and joystick in joystick function enables easy and efficient handling—helping to create the perfect finish.

VERSATILITY

Whether it's laying cross-country tracks, grooming slopes or preparing trails, the HUSKY eMOTION is as versatile as it is powerful. Equipped with the NORDIC LINER and its two-track setting plates, the eMOTION lays smooth, cross-country tracks that last.

Premium Model

PRINOTH AG

Brennerstraße 34 39049 Sterzing (BZ) Tel. +39 0472 72 26 22 Fax +39 0472 72 26 18

PRINOTH LLC 2746 Seeber Drive Bldg B

prinoth@prinoth.com

Grand Junction, CO 81506 Tel. +1 970 242 7150 Fax +1 970 241 6722

prinoth.us@prinoth.com

PRINOTH AG

3970 Salgesch

SWITZERLAND

Gemmistrasse 45 6410 Telfs AUSTRIA Tel. +41 27 456 26 56 Fax +41 27 456 47 00 info@prinoth.ch

PRINOTH Ltd 1001, J.-A. Bombardier

Granby Qc J2J 1E9 CANADA Tel. +1 450 776 3600 Fax +1 450 776 3685 prinoth.canada@prinoth.com

PRINOTH GmbH

Michael-Seeber-Straße 1 Tel. +43 526 262 121 Fax +43 526 262 123 160 prinoth.austria@prinoth.com

PRINOTH AB

Hantverksvägen 1A 78064 Lima SWEDEN Tel. +46 280 266 10 info@prinoth.se

PRINOTH S.A.S.

241 Voie Galilée - ZA Alpespace - CS50001 73802 Porte de Savoie FRANCE Tel. +33 479 84 76 76 Fax +33 479 84 76 77 prinoth.france@prinoth.com

PRINOTH sp. z o.o.

ul. Zdrojowa 49 33-300 Nowy Sacz POLAND Tel. +48 574 919 540 prinoth.polska@prinoth.com







TECHNICAL SPECIFICATIONS

DIMENSIONS	
Total vehicle length	4,095 mm
Total length (vehicle with attachments)	7,250 mm
Total length (vehicle with attachments and NORDIC LINER)	8,630 mm
Total height	2,775 mm
Versions of working width (measurement over chains)	2.5 / 2.8 / 3.1 m



20 km/h Maximum speed Turning circle 0 (around its own axis)

POWERTRAIN

Model	electrically driven with hydrostatic circuit	
Power output	180 kW/245 HP (ECE	
Torque	immediate max. torque 1,000 Nm	
Battery capacity PREMIUM	208 kWh	
Battery capacity BASIC	104 kWh	
Self-sufficient working time	up to 3 hours under normal operating conditions	
Charging capacity	up to 22 kW AC / up to 100 kW DC	

ELECTRICAL SYSTEM

Operating voltage max. 800 V 2 x 12 VDC / 74 Ah Battery

DRIVE

Drive pump 90 cm³ Final drive 63 cm³

OPERATOR CABIN

Comfort seats for operator and passenger

PRINOTH CONTROL UNIT: New 12" touch-screen display, new armrest with multifunctional joystick (J-in-J function), ergonomic arrangement of controls, radio FM/AM, DAB Plus, CD, MP3/WMA, music and hands-free system via Bluetooth, AUX-In, steering lever and speed potentiometer, RFID key system for storing operator preferences and settings

Tinted sunroof

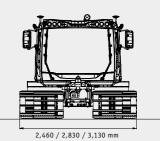
Heated windows

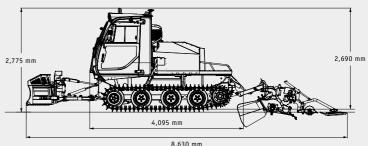
Full LED equipment with additional LED working lights

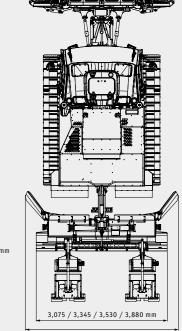
Electrically adjustable and heated mirrors

ROPS certified according to EN 15059

12-WAY-BLADE (in mm)	2.8	STANDARD	MASTER
0pen	3,250	3,650	3,875
Closed	2,720	3,000	3,220







3,875 mm / 3,650 mm

TILLER (in mm)	V 2.3	V 2.5	V 2.8	V 3.1
Tiller with hydraulic side wings up	3,075	3,345	3,530	3,880
Tiller with hydraulic side wings down	4,095	4,365	4,550	4,900

LIGHTS	
4 LED working headlights front	
2 LED high beam / low beam lights	
2 direction indicators and position lamps front and rear	
1 search light	
2 LED position lights	

STANDARD FUNCTIONS

Adjustable tilling contact pressure Cruise Control Onboard diagnostics Personalized operator settings saved to memory Electro-hydraulic caterpillar tension Heated wipers

4 LED directional spotlights rear

ADDITIONAL EQUIPMENT

NORDIC LINER basic incl. Skating Finish with/without track tiller NORDIC LINER move incl. Skating Finish with/without track tiller Transportation box

OPTIONS Branch guard Rear view camera Fleet Management Snow Measurement Floating position scraper blade All season tracks

Park functions: increased range of motion of blade and tiller, inclinometer, distance meter, rear view camera